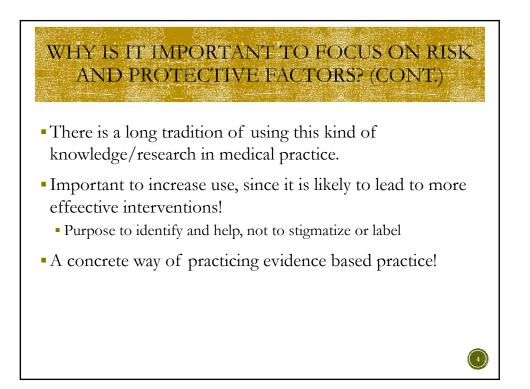
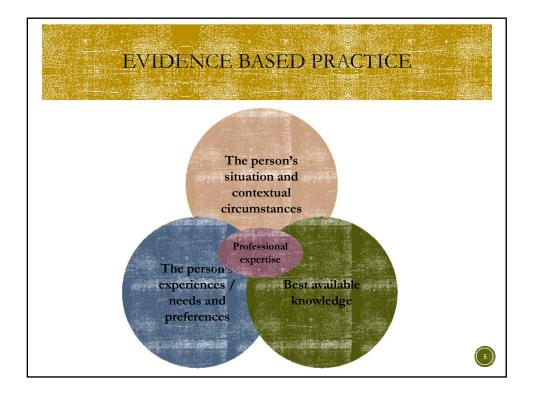
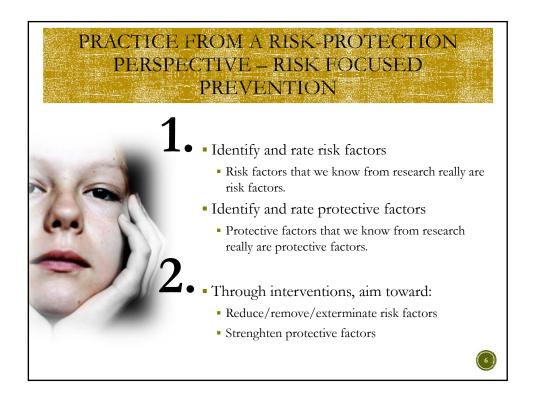


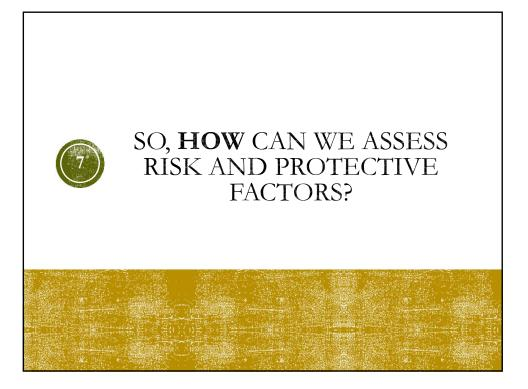
WHY IS IT IMPORTANT TO FOCUS ON RISK AND PROTECTIVE FACTORS?

- Interventions that focus on research based risk and protective factors are more effective than interventions that do not (Farrington & Welsh, 2007; Andershed et al., 2010).
- There is a lot of knowledge from research on risk and protective factors (e.g., Andershed & Andershed, 2015).
- The practical use of this knowledge in health care, preschool, social services and psychiatry is so far very limited.

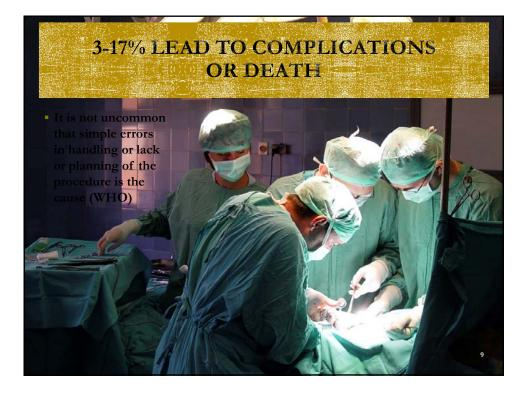




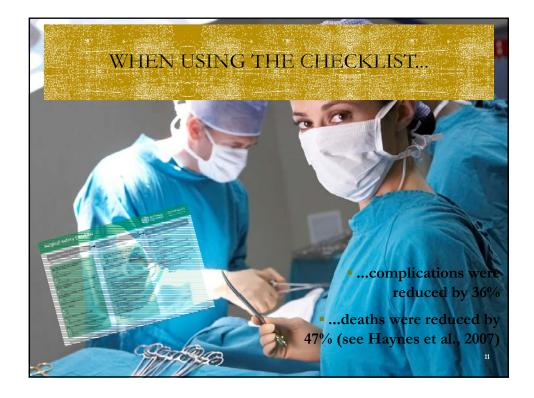






















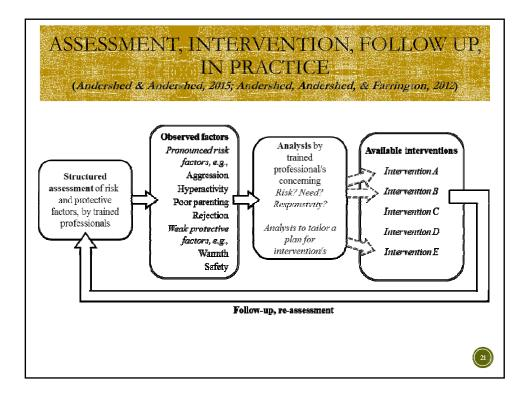
eting clock Hation	(40% off at local store until Friday)	□ Create graph for Slide 4 □ Finish presentation outline	Buy ticket
Nory 98 11 Muc orduck 294201)	 Status of project tracking tool? Book flight to -Syolney Lookat PDA oser manual 	 ☐ Meeting @ 10:15AM ☐ Rick up car ☐ Rick up car ☐ Get time defails from Mark ☐ Get shipment status (order no. #Tys #72042M) 	□ Call John of when Matt ge back (after 2 to outrange me □ Send quote:
	Shopping List(2) - Bread (3x) - Raisins - Sultanos	D Woder ferns D Rick up eggs at local shop D Now the lawn	□ Order # AE30 □ Contact plumbe about tap lea

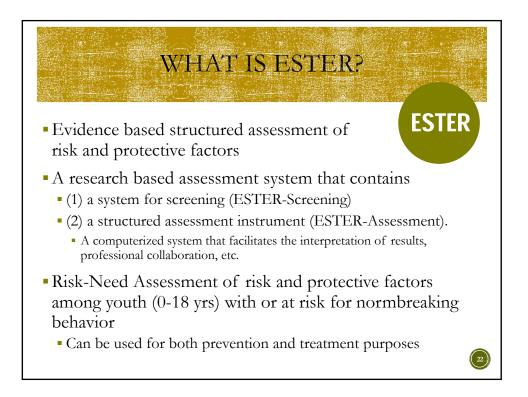


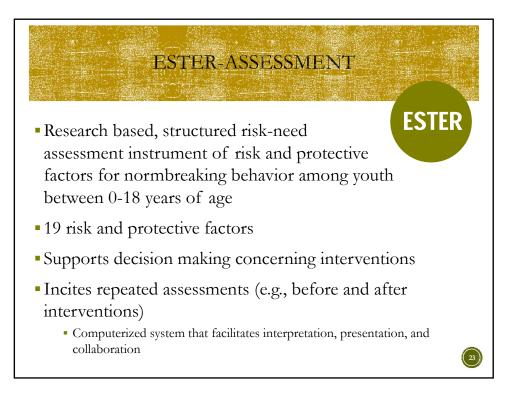


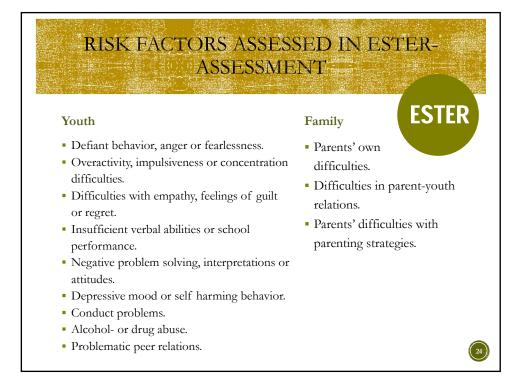


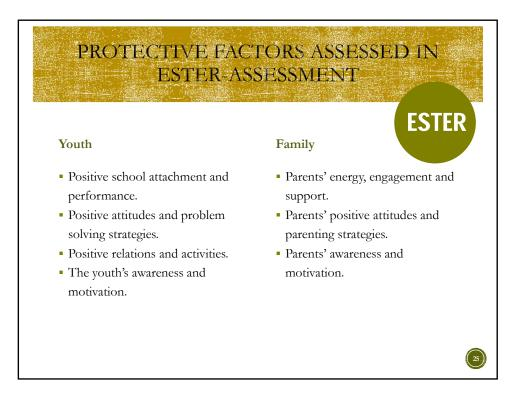


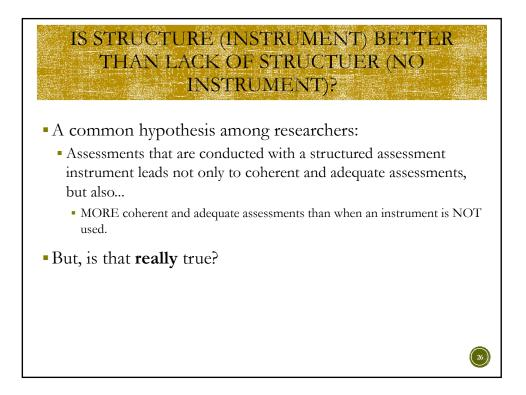










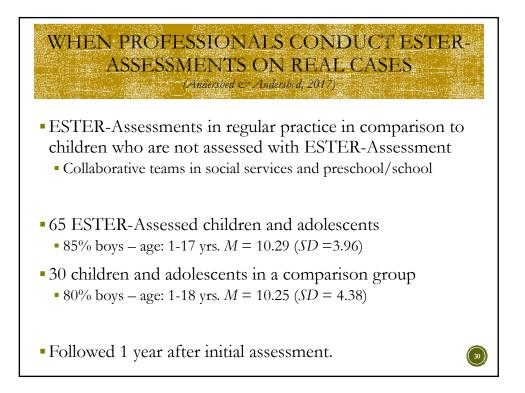


SOCIAL WORKERS USING AN INSTRUMENT VS. SOCIAL WORKERS NOT USING AN INSTRUMENT - (Andershed @ Andershed, 2015)

- 30 social workers trained in a structured instrument/checklist (ESTER-Assessment) were given the task to assess a written /fictitious case concerning Charlie, age 14.
- 30 other social workers were given the same task, but had no training in and were not using a structured instrument/checklist.
- Task: What is important to focus on in Charlie, to be able to help him?

RESULTS: HOW MANY RISK FACTORS WERE IDENTIFIED?				
With ESTER- Assessment (n=30)	Without instrument (n=30)			
37%	0%			
20%	10%			
30%	20%			
13%	17%			
0%	23%			
0%	17%			
0%	3%			
0%	7%			
0%	3%			
	K FACTORS IIIFIED? With ESTER- Assessment (n=30) 37% 20% 30% 13% 0% 0% 0% 0%			

Number of protective factors identified	With ESTER- Assessment (n=30)	Without instrument (n=30)
All 4	10%	0%
3	20%	0%
2	20%	3%
1	17%	3%
0	33%	94%



THE SOCIAL WORKER'S DESCRIPTIONS OF THE INTERVENTIONS

	ESTER-assessment at initial assessment N=65	No ESTER-assessment at initial assessment N=30
Interventions focused on changing research based risk- and protective factors	81%	17%
Interventions have been tailored to fit the needs of the specific youth	67%	73%
(Andershed & Andershed, 2017)		

